Washington Parish Communications District



Request for Proposal

for

Phase II Compatible E9-1-1 Equipment and Software

Washington Parish Communications District 1005 Cleveland Street Franklinton, Louisiana 70438

WASHINGTON PARISH COMMUNICATIONS DISTRICT REQUEST FOR PROPOSALS FOR E9-1-1 EQUIPMENT AND SOFTWARE TABLE OF CONTENTS

Memorandum	4
1. General Introduction	5
2. Background	7
3. General System Requirements	13
4. CPE System Requirements	14
5. Specific E9-1-1 CPE Requirements	19
6. Project Phase Two Information	35
7. Maintenance	41
8. Third Party Equipment Distributors	44
9. Warranty	
10. System Documentation/Manuals	
11. Training	47
12. Removal of Existing Equipment	48
13. Proposed Implementation Schedule	48
14. Delivery & Installation	48
15. New Equipment Inventory	49
16. Deliverables	49
17. Proposal Requirements	49
18. Terms and Conditions	52
19. Evaluation Process	56
20. Budget and Payments	59
21. Schedule Outline	
Proposal Certification Statement	60
Bidder Price Response Form	62

REQUEST FOR PROPOSALS

The Washington Parish Communications District is interested in receiving proposals for the provision and installation of Phase II compatible E9-1-1 equipment. Call Joanna Thomas at (985) 839-5625 for copies of the request for proposals.

MEMORANDUM

Washington Parish Communications District 1005 Cleveland Street Franklinton, Louisiana 70438

DATE:	May 15, 2003
то:	Interested Parties
FROM:	James M. Coleman Chairman
SUBJECT:	Phase II Compatible E9-1-1 Equipment

The Washington Parish Communications District is soliciting proposals from qualified firms to provide and install certain Telecommunications and Data Processing equipment which is Phase II compatible E9-1-1 for the Washington Parish 9-1-1 system. Equipment manufacturers and distributors interested in receiving a copy of a request for proposal (RFP) should call Joanna Thomas at (985) 839-5625.

To be considered for this engagement, your firm must meet the qualifications and satisfy the requirements set forth in the RFP. Completed proposals must be received by 12:00 Noon, CDT, on Tuesday, July 1, 2003 at the following address:

Washington Parish Communications District ATTN: James M. Coleman 1005 Cleveland Street Franklinton, Louisiana 70438

Minority and female owned businesses are encouraged to respond to this solicitation. Any joint ventures or disadvantaged business enterprises should clearly state such in submission of their proposals.

All questions and correspondence should be directed to James M. Coleman in writing at the above address or via email at *tactmed@mail.bellsouth.net*.

WASHINGTON PARISH COMMUNICATIONS DISTRICT REQUEST FOR PROPOSALS FOR E9-1-1 EQUIPMENT AND SOFTWARE

1.0 General Introduction

The Washington Parish Communications District (herein after WPCD) is soliciting written proposals for the immediate selection of Phase II compatible E9-1-1 equipment for installation at the parish's various Public Safety Answering Points (hereinafter PSAPs). The selected vendor will provide installation, implementation, upgrades, training and long-term maintenance support for the equipment and software so included in the scope of the request.

This request for proposals describes certain functions required of the CPE system requested. It does not describe how a proposed system is to implement these functions, as each Vendor's system will be unique in that respect.

The Washington Parish Communications District was created by the Washington Parish Government on May 17, 1988 under the provisions authorized by Louisiana Revised Statue 33:9101-9106.

The details of this authority is as follows:

Communication District Authority Given to the Parishes By Bill R.S. 33:9107 in 1983.

Washington Parish Police Jury Enacts Statutes Establishing Washington Parish Communications District on May 17, 1988.

Washington Parish Voters Approve a Levy On All Land Telephones Equaling 5% of the Highest Tariff Rate or \$0.55 per Residential Phone and \$1.43 per Business Phone on November 10, 1988.

The purpose of the district is to establish and manage operations of an enhanced 911 emergency telephone system in Washington Parish. The district is governed by a seven (7) member board appointed by the parish government. Board members receive no compensation. The Communications District employs two full time personnel to handle the day to day business of the district.

The district has equipped four public safety answering points : Washington Parish Sheriff's Office, Franklinton Police Department, Bogalusa Police Department, and Bogalusa Fire Department with enhanced 911 equipment. Each answering point is staffed by the respective agency's dispatch personnel.

WPCD is soliciting responses from qualified Vendors to this Request for Proposal (hereinafter RFP) as to their solution to provide and fully implement Customer Premise Equipment

(hereinafter CPE) that would meet the Parish's needs of providing Automatic Number Identification (hereinafter ANI), Automatic Location Identification (herein ALI) and be capable of Phase II E9-1-1, that is, displaying wireless and wireline Automatic Location Identification onto a street grid map from the ALI, initiated from a 9-1-1 call. This is referred as Project Stage One (PSO) in this RFP. Project Stage One is scheduled to be installed and operational in the first Quarter of 2004. Funding is currently available for this installation.

WPCD's may purchase other fully compatible hardware and software options to the main CPE system as system enhancements from the vendor so chosen by this RFP process or from other vendors at their discretion. Such options include but are not limited to the following :

- a. Computer Aided Dispatch (CAD)
- b. E911 Dispatch Mapping, GIS Software, Phase II capable
- c. Fully Integrated Radio Console with Graphical User Interface (GUI)
- d. AVL Dispatch Equipment
- e. Record Management Software (RMS) utilizing existing data bases
- f. Capability to integrate with State of Louisiana NCIC system
- g. Capability to integrate with Incident Command system software

This scope is referred to as Project Stage Two (PST) in this RFP. Project Stage Two is scheduled to be installed and operational in the first quarter of 2005. Funding is currently being sought for this stage of the installation. It is not included within the scope of this RFP.

The selected Vendor will be well established in the design and delivery of public safety E9-1-1 CPE and have the immediate ability to offer solutions and provide viable options towards implementing this system. The Vendor must have the products and technical expertise to install, implement, and maintain this CPE. The selected Vendor will provide a system that has the ability to fully integrate with other systems for the automatic generation of a map display initiated by the ALI received when a 9-1-1 call is placed to the PSAP.

WPCD extends an invitation to your company to submit a written proposal to provide Phase II compatible E9-1-1 CPE system that includes the following:

- Systems design
- Computer and telephone hardware
- Software
- Project management
- Interfaces
- Installation
- Implementation
- Training
- Documentation
- Maintenance
- Support

Proposals are for the development and installation of a comprehensive, fully integrated, interactive CPE system. The system being sought must provide state of the art technology that will satisfy the present and future needs of the Washington Parish 9-1-1 System, as defined by WPCD, and be capable of adapting to existing supplemental and future technological advances in the realm of E9-1-1 GIS integration. The Vendor should address the requirements for day-to-day operation with the appropriate capabilities, as well as the ongoing operational and management needs for the proposed system.

WPCD is seeking Vendors that employ the latest technological advances in the field of public safety and who are forward thinking in their approach to complex problem solving. The intent is to acquire and administer a single E9-1-1 CPE system in Washington Parish, with one selective router located in the Washington Parish Sheriff's Office, and Integrated Work Stations (IWS) at the four remote PSAP's, and a Management IWS at the WPCD main office on Cleveland Street, Franklinton, Louisiana. This configuration is hereafter referred as Project Stage One (PSO).

In Project Stage Two, all Integrated Work Stations will be located at one location on Dollar Road in Washington Parish. At that time, the selective router as well as the integrated workstations will be moved to the new location. It is therefore requested that the vendor include in their proposal, a strategy for making such a move.

WPCD is seeking to enter into a contract with the most qualified Vendor who can meet or exceed the requirements of this RFP.

It is the desire of WPCD to eventually develop a fully integrated system that will provide superior geographic location technology, while allowing for the continued enhancement of that system. In planning for the future, WPCD intends to work in partnership with the selected vendor, the 9-1-1 Service Provider and all of the PSAP's in the Parish towards implementing this system.

Vendors are advised that WPCD 9-1-1 staff will serve as the single point of contact between the Vendor and the Parish during the procurement process. Vendors are <u>strongly discouraged</u> from contacting any other person(s) involved, directly or indirectly, with this procurement.

2.0 BACKGROUND

2.1. Phase II Wireless

The Federal Communications Commission (hereinafter FCC) has issued dockets requiring wireless carriers to provide location information from wireless calls to be generated and provided to the PSAPs. There are two phases of these requirements. Phase I requires the wireless carrier to relay the caller's ANI and the location of the base station or cell site receiving a 9-1-1 call to the PSAP, through the use of "psuedo-ANI" (hereinafter p/ANI). The caller's ANI identifies the

caller and the p/ANI identifies the cell site or cell site sector. The call is then direct trunked to a selective router where the p/ANI is used to look up routing codes to route the call to the geographically appropriate PSAP. FCC Phase II will require wireless carriers to provide ALI on 9-1-1 calls. The ALI provided by wireless carriers will be in the form of location coordinates: latitude, longitude, and altitude (x, y, and z). These coordinates will be essential in routing the caller to the correct PSAP. The PSAP receiving the call must then have a mapping solution in place that receives those coordinates and returns a map projection depicting the caller's location on a street grid.

The WPCD 9-1-1 Program has identified the need to have in place a Parish wide mapping system which will not only comply with the FCC Phase II Wireless mandate, but will also enhance the region's current wireline technologies by providing an automatic map display based on location coordinates as well as site addresses originating from the ALI accompanying a 9-1-1 call. This system should function in the multiple PSO PSAP environment or in a future single PST PSAP environment. The Washington Parish GIS map is currently in development, using Geo-Comm's GEOPOINT software.

Once a Vendor is selected, it is the intent of WPCD to conduct a pilot project for the installation of the proposed equipment at the Franklinton Police Department's new facility on 11th Avenue, Franklinton, Louisiana. Upon successful completion of this pilot project, the Vendor will continue with the installation and implementation with the remaining PSAPs. WPCD expects to have the parish-wide system, Project Stage One, installed and fully functional by the end of the first quarter, 2004..

2.2 Current Status

The Washington Parish 9-1-1 System has 4 primary and secondary PSAP's. Washington Parish, is a rural parish (County) in South East Louisiana (Location: 30.85202 N, 90.04154 W) encompassing 669.6 square miles with a population of 43,185 (1990 Census). The PSAPs are currently equipped with a variety of CPE including a Positron Lifeline 100 with ICM's at the Washington Parish Sheriff's Office and a Positron Friend with IDM's at the Bogalusa Police Department. The Franklinton Police Department is connected to the Lifeline 100 at the Washington Parish Sheriff's Office in a host-client mode, and the Bogalusa Fire Department is connected likewise to the Positron Friend at the Bogalusa Police Department. A move to a new location on 11th Avenue by the Franklinton Police Department is expected in the last Quarter of 2003, and the equipment herein must be installed in this facility at its opening.

The distribution of calls being received by the four PSAP's are as follows :

<u>ESN</u>	Police	<u>Fire</u>
250	Wash.Parish Sheriff's Office	District 9 VFD
251	Wash.Parish Sheriff's Office	District 1 VFD
252	Wash.Parish Sheriff's Office	District 2 VFD

253	Wash.Parish Sheriff's Office	District 3 VFD
254	Wash.Parish Sheriff's Office	Franklinton VFD
255	Franklinton Police Dept	Franklinton VFD
256	Wash.Parish Sheriff's Office	District 7 VFD
257	Wash.Parish Sheriff's Office	District 7 VFD
258	Wash.Parish Sheriff's Office	District 4 VFD
259	Wash.Parish Sheriff's Office	District 4 VFD
260	Bogalusa Police Dept	Bogalusa FD
261	Wash.Parish Sheriff's Office	District 7 VFD
262	Wash.Parish Sheriff's Office	District 7 VFD
263	Wash.Parish Sheriff's Office	District 6 VFD
264	Wash.Parish Sheriff's Office	District 5 VFD
265	Mobile Service	
266	Pearl River County SO	Crossroads VFD
267	FX Service	

2.3 Public Safety Answering Points

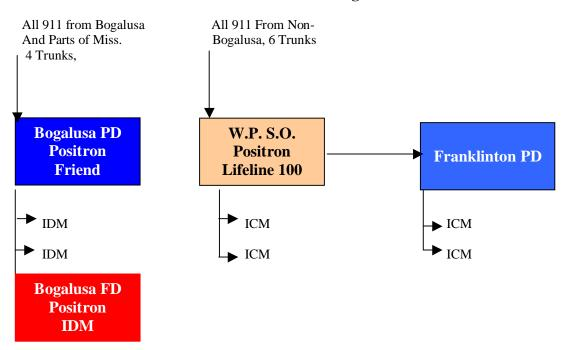
The 9-1-1 public service answering points operating within the Washington Parish 9-1-1 system and covered by this request for proposal are as follows :

AGENCY	ADDRESS	<u>CITY</u>	<u>TRUNKS</u>
Franklinton Police Department	805 Pearl Street	Franklinton, Louisiana	
Washington Parish Sheriff's Office	1002 Main Street	Franklinton, Louisiana	6
Bogalusa Police Department	202 Arkansas Street	Bogalusa, Louisiana	4
Bogalusa Fire Department	202 Arkansas Street	Bogalusa, Louisiana	

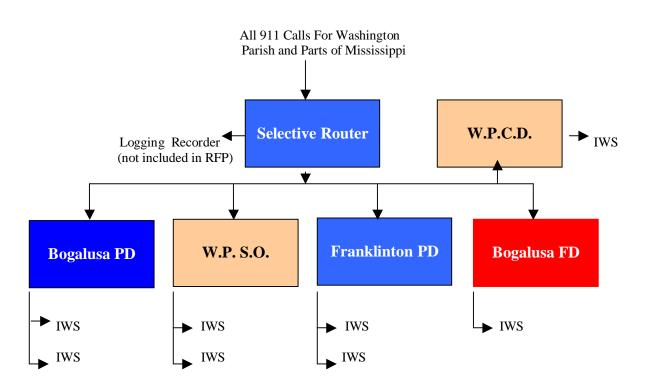
Visits to these PSAP's must be arranged in advance by the WPCD, and a WPCD representative must accompany all visitors.

2.3.1 Public Service Answering Points – Present Configuration

Washington Parish Communications - 911 Present Configuration



2.3.2 Public Service Answering Points – Proposed PSO Configuration For This FRP



Washington Parish Communications - 911 Proposed PSO Configuration

The Selective Router should be capable of supporting eight remote IWS and integrate with a centrally located logging recorder.

The Integrated Work Stations shown at the Bogalusa Police Department, the Washington Parish Sheriff's Office, the Franklinton Police Department, and the Bogalusa Fire Department, should be equiped with the following capabilities :

- h. Computer Telephony Integration (CTI) for 911 calls only (no admin lines).
- i. ANI/ALI
- j. Integrated TDD
- k. Instant Recall Recorder (IRR)
- l. ACDR Printer
- m. PSAP Time Synchronization Package
- n. Future capability for integrated Computer Aided Dispatch (CAD),
 E911 Dispatch Mapping Phase II capable, Radio Console with Graphical User Interface (GUI), AVL Dispatch mapping, Record Management Software (RMS)

utilizing existing data bases, State of Louisiana NCIC system and Incident Command system software.

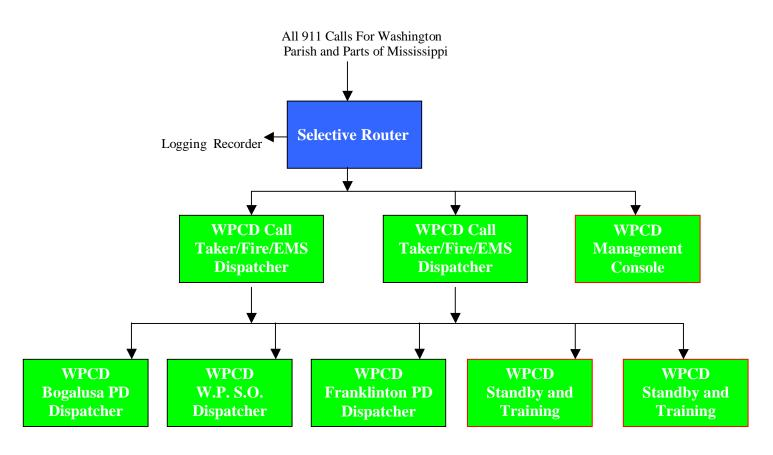
The Integrated Work Stations shown at WPCD should be equiped with the following capabilities:

- a. Management Statistical software
- b. Real time call monitoring and break in capability
- c. Access and control of centralized Logging Recorder

This Project Stage One (PSO) configuration is the scope of work to be presented as such.

2.3.3 Public Service Answering Points – Proposed PST Configuration

Washington Parish Communications - 911 Proposed PST Configuration



The Integrated Work Stations shown at the Consolidated Communications Center shown above, are thosed moved from their previous locations, and should be equiped with the following capabilities :

- a. Project Stage One Capabilities plus,
- b. Computer telephony integration for all telephone lines
- o. Computer Aided Dispatch (CAD)
- p. E911 Dispatch Mapping, GIS Software, Phase II capable
- q. Fully Integrated Radio Console with Graphical User Interface (GUI)
- r. AVL Dispatch Equipment
- s. Record Management Software (RMS) utilizing existing data bases
- t. Capability to integrate with State of Louisiana NCIC system
- u. Capability to integrate with Incident Command system software

This Project Stage Two (PST) configuration is not within the scope of this RFP but is presented for background information purposes. Information presented by the vedors concerning their integration capabilities with PST equipment, will however, be included in the WPCD decision making process.

3. GENERAL SYSTEM REQUIREMENTS

- 3.1. This section delineates in detail the specific functions required of the CPE system requested. It does not describe how a proposed system is to implement these functions, as each Vendor's system will be unique in that respect. It is important, however, that the Vendor describes how their system implements the functions, i.e., how their system will operate. System design that allows a central or hosted application and permits server and controller sharing among multiple PSAPs will be considered. In this system design segregation and protection of data, reports, access and administration must be provided.
- 3.2. The purpose of the information provided in this document is to assist the Vendor in the preparation of the proposal. The RFP is designed to provide interested Vendors with sufficient basic information to submit proposals meeting minimum requirements, but is not intended to limit a proposal's content or to exclude specifications to evidence service capability under any proposal.
- 3.3. The primary long term goal of these specifications is to provide a complete and satisfactory operating Phase II compatible Enhanced 9-1-1 Emergency Communications System, with ANI and ALI for each Public Safety Answering Points (PSAP) described in this document no later than March 31, 2005, with the implementation of Project Phase Two . Our immediate goal is to implement Project Phase One no later than March 31, 2004. Information submitted as it relates to Project Phase Two will be reviewed in order to understand the full capabilities of the vendor's system.

3.4. The Vendor shall propose a CPE and software solution that has the capability to ensure reliability, availability, and access 24 hours a day, 365 days a year. The Vendor must detail the required hardware configuration to support the proposed CPE and Project Phase Two configuration.

Requirement to be Fulfilled	Yes?	No ?
Capability to ensure reliability, availability, and access 24 hours a day, 365		
days a year		

3.5. WPCD, which is managing this project, is releasing the RFP to solicit turnkey proposals for the design, installation, training, service and maintenance of Enhanced 9-1-1 Public Safety Answering equipment. Project Phase One includes the replacement of 4 existing PSAPs. ALI Database services are to be by Intrado and network services between the selective router and the client IWS are the responsibility of the vendor. A bidder must insure that their installation and cutover plan for the new Enhanced 9-1-1 CPE will not cause an interruption, deviation or degradation of the existing service.

Requirement to be Fulfilled	Yes?	No ?
Installation and cutover plan for the new Enhanced 9-1-1 CPE will not cause		
an interruption, deviation or degradation of the existing service		

3.6. Vendors shall also list all exceptions to the functions specified in this RFP. Failure to do so may be cause for disqualification, or WPCD may direct the Vendor, if selected, to implement the missing features at no cost to the 9-1-1 system participants. This section also describes general requirements that define the system environment sought by WPCD, such as security features, and user interfaces.

Requirement to be Fulfilled	Yes?	No ?
List all exceptions to the functions specified in this RFP		

3.7. Any proposed E9-1-1 CPE and Call Reporting Statistical System must fully integrate with the overall system and be accessible from the WPCD office at 1005 Cleveland Street, Franklinton, Louisiana.

Requirement to be Fulfilled	Yes?	No ?
Call Reporting Statistical System fully integrates with the overall system and		
be accessible from the WPCD office		

4. **CPE System Requirements**

Vendors submitting a response shall ensure that their solution will meet the following requirements:

4.1. This system must contain a centralized selective router to support eight remote IWS.

Requirement to be Fulfilled	Yes?	No ?
Selective router to support eight remote IWS		

4.2. System should allow for direct trunking to wireless providers with digital interfaces such as ISDN PRI/BRI and T1.

Requirement to be Fulfilled	Yes?	No ?
Direct trunking to wireless providers with digital interfaces such as ISDN		
PRI/BRI and T1		

4.3. Contractor shall be responsible for providing a complete Enhanced 9-1-1 system providing ANI and ALI along with the functions specified in this document. Responsibility shall include all equipment, installation, maintenance, and training needed to provide the region with a fully operational Enhanced 9-1-1 system.

Requirement to be Fulfilled	Yes?	No ?
Responsibility includes all equipment, installation, maintenance, and training		
needed to provide the region with a fully operational Enhanced 9-1-1 system		

4.4. No single point of failure shall render the system non-functional. Vendor shall cite knowledge of system compliance to these specifications, as well as any exceptions.

Requirement to be Fulfilled	Yes?	No ?
No single point of failure shall render the system non-functional		

4.5. Inclusive Installation - All equipment and installation material required to fulfill the specifications of this document shall be furnished and installed whether or not specifically enumerated in these specifications. The installation will be handled as a turnkey project, inclusive of delivery, installation, review, testing and written acceptance of all equipment from the planning phase to system implementation.

Requirement to be Fulfilled	Yes?	No ?
The installation will be handled as a turnkey project, inclusive of delivery,		
installation, review, testing and written acceptance of all equipment from the		
planning phase to system implementation		
All equipment and installation material required to fulfill the specifications of		
this document to be furnished and installed whether or not specifically		
enumerated in these specifications		

4.6. Installation & Preparation Responsibility - Installation of all equipment, conduit, wiring, and any necessary cabling and/or trenching shall be the total responsibility of the

Vendor. The Vendor will have total responsibility for system compatibility and successful performance. The Vendor will verify that existing equipment room facilities and dispatch areas are sufficient for the proposed system. Any PSAP room preparation and/or modifications must be clearly outlined in the proposal submitted.

Requirement to be Fulfilled	Yes?	No ?
Installation of all equipment, conduit, wiring, and any necessary cabling and/or		
trenching to be the total responsibility of the Vendor		
Vendor has total responsibility for system compatibility and successful		
performance		
Vendor has verified that existing equipment room facilities and dispatch areas		
are sufficient for the proposed system		
PSAP room preparation and/or modifications clearly outlined in the proposal		
submitted		

4.7. NENA Equipment Standards - It is the intent of WPCD to meet or exceed the National Emergency Number Association Generic Standards for E9-1-1 PSAP Equipment, as revised, relating to the Vendors proposed system and APCO Project 36 requirements for communications and integration to future CAD systems. Vendor shall cite knowledge of system compliance to these specifications, as well as any exceptions.

Requirement to be Fulfilled	Yes?	No ?
Vendor meets or exceed the National Emergency Number Association Generic		
Standards for E9-1-1 PSAP Equipment		
Vendor meets APCO Project 36 requirements for communications and		
integration to CAD		

4.8. No single point of failure shall render the system non-functional. A distributed processor architecture shall be used so as to meet the performance demanded by an E9-1-1 environment. Every module shall function independently of the others. There should be no situation in which a processing bottleneck could occur. Systems that force incoming calls to wait for an available MF receiver before presenting the call will be given secondary consideration.

Requirement to be Fulfilled	Yes?	No ?
No single point of failure will render the system non-functional		
Distributed processor architecture used		
No situation in which a processing bottleneck could occur exists		
Incoming calls to wait for an available MF receiver before presenting the call		

4.9. ALI requests shall be made immediately after ANI has been decoded. Systems that wait for the calltaker to go off-hook before sending requests for ALI will be given secondary consideration.

Requirement to be Fulfilled	Yes?	No ?
ALI requests shall be made immediately after ANI has been decoded		
Calltaker does not have to go off-hook before sending requests for ALI		

4.10. Processing power shall be distributed among the E9-1-1 controller modules. There will be no central controlling module, and all modules shall function independently. The state of a line interface/call-processing module shall have no effect on the performance of another. Hardware redundancy and automatic switchover shall be provided on the various modules where appropriate. Modules that provide communication to external devices such as ALI databases, administrative ports, and ANI/ALI display equipment shall be configured with redundancy and shall operate independently. One module shall operate in an active mode. The other standby module shall automatically become functional upon failure of the primary module.

Requirement to be Fulfilled	Yes?	No ?
Processing power shall be distributed among the E9-1-1 controller modules		
There is no central controlling module, and all modules shall function		
independently		
The state of a line interface/call-processing module shall have no effect on the		
performance of another		
Hardware redundancy and automatic switchover are provided on the various		
modules		
Devices such as ALI databases, administrative ports, and ANI/ALI display		
equipment are configured with redundancy and shall operate independently		
One module operates in an active mode and the other standby module shall		
automatically become functional upon failure of the primary module.		

4.11. All power supplies shall be redundant and distributed. A power related fault on an E9-1-1 controller module must not affect the power supplied to other modules. It shall not be necessary to power down the controller in order to replace modules. It shall be possible to remove redundant modules that are in standby mode without any interruption in service. All redundant modules shall be easily accessible.

Requirement to be Fulfilled	Yes?	No ?
One module operates in an active mode. The other standby module		
automatically becomes functional upon failure of the primary module.		
A power related fault on an E9-1-1 controller module will not affect the power		
supplied to other modules		
It is not be necessary to power down the controller in order to replace modules		
It is possible to remove redundant modules that are in standby mode without		
any interruption in service		
All redundant modules are easily accessible		

4.12. Equipment must provide an uninterruptible power supply (UPS) for a minimum of 20 minutes run time to provide full operation of the E9-1-1 equipment being supplied at each PSAP and at the selective router.

Requirement to be Fulfilled	Yes?	No ?
An uninterruptible power supply (UPS) for a minimum of 20 minutes run time		
to provide full operation of the E9-1-1 equipment is supplied at each PSAP and		
at the selective router.		

4.13. The Vendor shall provide documented Mean Time Between Failure (MTBF) ratings of of the system components furnished

Requirement to be Fulfilled	Yes?	No ?
Documented Mean Time Between Failure (MTBF) ratings of the		
System components furnished.		

4.14. The E9-1-1 controller shall support a minimum of the current total number of trunks in operation at each PSAP to now be at the selective router location. A minimum of two additional trunks must be supported without requiring software or hardware upgrades other than the additional line interface/call processing cards.

Requirement to be Fulfilled	Yes?	No ?
Controller will support a minimum of the current total number of trunks in		
operation at each PSAP to now be at the selective router location		
Two additional trunks must be supported without requiring software or		
hardware upgrades other than the additional line interface/call processing		
cards.		

4.15. Systems must have the capability to interface with multiple telephone company and ALI remote databases for wire-line and wireless providers, as well as future connections such as ACN.

Requirement to be Fulfilled	Yes?	No ?
System has the capability to interface with multiple telephone company and		
ALI remote databases for wire-line and wireless providers, as well as future		
connections such as ACN.		

4.16. Systems must provide for redundancy in regards to data storage and distribution.

Requirement to be Fulfilled	Yes?	No ?
System has redundancy in regards to data storage and distribution		

4.17. Systems must be easily accessed by personnel with a moderate amount of technical expertise.

Requirement to be Fulfilled	Yes?	No ?
Systems is easily accessed by personnel with a moderate amount of technical		
expertise		

5. Specific E9-1-1 CPE Requirements

5.1. The E9-1-1 controller shall be equipped to perform voice transfers directly within the unit, or alternatively at a tandem central office. Voice transfers may be either speed or manually dialed. Once transfer connection is established, the equipment will allow any party disconnect or a three-party voice conference.

Requirement to be Fulfilled	Yes?	No ?
Controller is equipped to perform voice transfers directly within the unit,		
Controller is equipped to perform voice transfers at a tandem central office		
Voice transfers may be either speed or manually dialed		
Equipment will allow any party disconnect or a three-party voice conference.		

5.2. All types of lines, including E-9-1-1, seven-digit emergency, up to 25 administrative lines and ring down circuits will be terminated. PSO includes only 911 lines.

Requirement to be Fulfilled	Yes?	No ?
All types of lines, including E-9-1-1, seven-digit emergency, up to 25		
administrative lines and ring down circuits can be terminated at the controller.		

5.3. Each call taker answering position display equipment transfer button shall be programmable with up to four telephone numbers to the same destination.

Requirement to be Fulfilled	Yes?	No ?
Each call taker answering position display equipment transfer button is		
programmable with up to four telephone numbers to the same destination		

5.4. The E9-1-1 controller system shall provide analog connections and start signals for channel bank recorders and call check conversation recorders. The start signal should be activated when the calltaker goes off hook, and deactivate when the call is released.

Requirement to be Fulfilled	Yes?	No ?
Controller system provides analog connections and start signals for channel		
bank recorders and call check conversation recorders. The start signal is		
activated when the calltaker goes off hook, and deactivate when the call is		
released		

5.5. Three alarm levels will be generated in response to abnormal occurrences requiring the attention of maintenance or supervising personnel: Minor, Major, Critical

Requirement to be Fulfilled	Yes?	No ?
Three alarm levels will be generated in response to abnormal occurrences requiring the attention of maintenance or supervising personnel: Minor, Major, Critical.		

5.6. A remote maintenance interface shall provide for diagnostic maintenance capability defined as "The ability to locally and/or remotely allow interaction with the E9-1-1 controller for diagnostics and maintenance issues."

Requirement to be Fulfilled	Yes?	No ?
A remote maintenance interface provides for diagnostic maintenance capability		
defined as "The ability to locally and/or remotely allow interaction with the		
E9-1-1 controller for diagnostics and maintenance issues."		

5.7. A maintenance printer interface shall drive a printer to provide hard copy of system error messages.

Requirement to be Fulfilled	Yes?	No ?
A maintenance printer interface drives a printer to provide hard copy of system		
error messages.		

5.8. An automatic call detail record (ACDR) printer shall be provided, and shall provide a print-out every time a call is released. The information contained in each ACDR includes: The caller's ANI and ALI, Incoming Trunk, Calltaker Answering Position, Transferred Destination, Date, time(s) of the various connect, disconnect and transfer events and other particulars relating to the call.

Requirement to be Fulfilled	Yes?	No ?
An automatic call detail record (ACDR) printer will be provided, and shall		
provide a print-out every time a call is released		

5.9. A time and date stamp automatically printed every hour

Requirement to be Fulfilled	Yes?	No ?
A time and date stamp automatically will be printed every hour		

5.10. The ability to replace the ACDR printer with an IBM-compatible PC in order to automatically update a database of call detail records shall be provided.

Requirement to be Fulfilled	Yes?	No ?
ACDR printer with an IBM-compatible PC in order to automatically update a		
database of call detail records shall be provided.		

5.11. Management Information System

5.11.1. In order to assess usage, allocate resources and identify abuses, a Management Information System is required. This Management Information System must monitor all lines within the system, including E-9-1-1, seven-digit emergency, administrative lines and ring down circuits. The system shall produce various duty shift reports, as well as a daily report.

Requirement to be Fulfilled	Yes?	No ?
This Management Information System must monitor all lines within the		
system, including E-9-1-1, seven-digit emergency, administrative lines and		
ring down circuits		
The system shall produce various duty shift reports, as well as a daily report		

5.11.2. The proposed system shall incorporate the E9-1-1 call data records for valuable and accessible analysis of system performance.

Requirement to be Fulfilled	Yes?	No ?
system shall incorporate the E9-1-1 call data records		

5.11.3. The proposed system shall interface the E9-1-1 call records and telephone information into a PC (personal computer) for efficient storage, search, and retrieval of vitally important data.

Requirement to be Fulfilled	Yes?	No ?
system shall interface the E9-1-1 call records and telephone information into a		
PC (personal computer) for efficient storage, search, and retrieval		

- 5.11.4. The proposed MIS system shall provide PSAP Managers with the ability to customize reports using a variety of user defined criteria, and provide the following features:
 - 5.11.4.1. Provide a total of calls answered per position;
 - 5.11.4.2. Monitor trunk usage for system performance;
 - 5.11.4.3. Average call ringing and call handling time per position;
 - 5.11.4.4. Display call statistics on a real time basis;
 - 5.11.4.5. Retrieve and display call detail data on demand;

5.11.4.6. Store ALI call information;

5.11.4.7. Provide database management functions

Requirement to be Fulfilled	Yes?	No ?
MIS system shall provide ability to customize reports using a variety of user		
defined criteria, and provide the following features:		
Provide a total of calls answered per position;		
Monitor trunk usage for system performance;		
Average call ringing and call handling time per position;		
Display call statistics on a real time basis;		
Retrieve and display call detail data on demand;		
Store ALI call information;		
Provide database management functions		

5.11.5. The proposed MIS system shall be remotely accessible by WPCD.

Requirement to be Fulfilled	Yes?	No ?
MIS system shall be remotely accessible by WPCD.		

5.12. **E9-1-1 Controller**

5.12.1. 9-1-1 controller shall support dedicated redundant data links to the designated ALI database provider. A request to the database shall be made as soon as call ANI is received. The E9-1-1 controller shall compare the telephone number returned with the ALI to the original ANI sent by the CO, ensuring that caller ALI is matched with ANI. If the received ALI is unclear or incomplete, a calltaker must be able to command the system to repeat the request to the database.

Requirement to be Fulfilled	Yes?	No ?
9-1-1 controller shall support dedicated redundant data links to the designated		
ALI database provider		
A request to the database shall be made as soon as call ANI is received		
E9-1-1 controller shall compare the telephone number returned with the ALI to		
the original ANI sent by the CO, ensuring that caller ALI is matched with ANI		
a calltaker must be able to command the system to repeat the request to the		
database		

5.12.2. The Vendor shall describe the standard telephone button configuration and expansion capability. The design shall be modular to allow for future expansion beyond present requirements. All line buttons shall be programmable.

Requirement to be Fulfilled	Yes?	No ?
22		

The design shall be modular to allow for future expansion beyond present requirements	
All line buttons shall be programmable	

5.12.3. An add-on feature providing the possibility of establishing a supervised conference consisting of internal and/or external parties shall be provided.

Requirement to be Fulfilled	Yes?	No ?
a supervised conference consisting of internal and/or external parties shall be		
provided		

5.12.4. An emergency queue shall be provided to ensure that all incoming emergency calls are answered in the order in which they are received.

Requirement to be Fulfilled	Yes?	No ?
An emergency queue shall be provided to ensure that all incoming emergency		
calls are answered in the order in which they are received		

5.12.5. Last number redial under operator control shall be provided.

Requirement to be Fulfilled	Yes?	No ?
Last number redial under operator control shall be provided		

5.13. **Speed Dialing**

5.13.1. A speed-dial feature allowing two-digit code access to 100 speed dial numbers shall be provided. Speed-dial numbers shall consist of up to 16 digits per number. The speed-dial feature shall be user-programmable only under administrator level access.

Requirement to be Fulfilled	Yes?	No ?
A speed-dial feature allowing two-digit code access to 100 speed dial numbers		
shall be provided		
Speed-dial numbers shall consist of up to 16 digits per number.		
The speed-dial feature shall be user-programmable only under administrator		
level access		

5.13.2. Speed dialing shall be capable of performing primary and secondary dialing for dialing, transfers, conferences, and other functions, such as long distance access, card numbers, pin access.

Requirement to be Fulfilled	Yes?	No ?
Speed dialing shall be capable of performing primary and secondary dialing for		

dialing, transfers, conferences, and other functions, such as long distance	
access, card numbers, pin access	

5.13.3. Call-takers shall have the ability to search the speed dial library for a given entry by typing the first few letters of the entry.

Requirement to be Fulfilled	Yes?	No ?
Call-takers shall have the ability to search the speed dial library for a given		
entry by typing the first few letters of the entry		

5.13.4. Speed dialing shall support the ability to dial alphanumerically, in example, 1 800 CALL ATT.

Requirement to be Fulfilled	Yes?	No ?
Speed dialing shall support the ability to dial alphanumerically, in example, 1		
800 CALL ATT		

5.13.5. Speed dial access shall be available by either a simple mouse click, keyboard entry, or a combination of both

Requirement to be Fulfilled	Yes?	No ?
Speed dial access shall be available by either a simple mouse click, keyboard		
entry, or a combination of both		

5.14. The volume of the ringer may be lowered to a preset minimum, muted or increased at calltaker discretion and will automatically revert to its default level at a specified elapsed time period.

Requirement to be Fulfilled	Yes?	No ?
volume of the ringer may be lowered to a preset minimum, muted or increased		
at calltaker discretion and will automatically revert to its default level at a		
specified elapsed time period.		

5.15. The ability of muting the transmit side of the handset shall be provided. In the alternative some method of notifying a supervisory person by way of a Supervisor Alert, Silent Monitor, and/or Break-In feature shall be provided.

Requirement to be Fulfilled	Yes?	No ?
ability of muting the transmit side of the handset shall be provided		
method of notifying a supervisory person by way of a Supervisor Alert, Silent		
Monitor, and/or Break-In feature shall be provided		

5.16. The ability to transmit a ring on a ring-down line shall be provided. The ability to cause a momentary disconnect on an emergency line shall be provided as well.

Requirement to be Fulfilled	Yes?	No ?
ability to transmit a ring on a ring-down line shall be provided.		
Ability to cause a momentary disconnect on an emergency line		

5.17. The ability to use the telephone console handset/headset with radio systems under the control of the answering position equipment shall be provided.

Requirement to be Fulfilled	Yes?	No ?
The ability to use the telephone console handset/headset with radio systems		
under the control of the answering position equipment shall be provided		

5.18. The ability to record all communications occurring at the console shall be provided. The E9-1-1 system design shall provide access leads for connections to a customer-provided voice recorder to be located at the selective router site. The customer premise system designs proposed shall include recall recorder capability for each answering position. The ability of the recall recorder to play and record simultaneously, such that an operator may review a previous call while recording a current call, is required. Start, stop, forward, reverse control feature are also required.

Requirement to be Fulfilled	Yes?	No ?
The E9-1-1 system design shall provide access leads for connections to a		
customer-provided voice recorder to be located at the selective router site		
The customer premise system designs proposed shall include recall recorder		
capability for each answering position		
ability of the recall recorder to play and record simultaneously, such that an		
operator may review a previous call while recording a current call, is required.		
Start, stop, forward, reverse control feature are also required		

5.19. All console equipment must be available in both desktop and panel mount configurations, with the exceptions of computer cases, keyboards, monitors and peripherals. Appropriate cabling, connectors and all hardware necessary for the installation and maintenance of the equipment shall be provided.

Requirement to be Fulfilled	Yes?	No ?
All console equipment must be available in both desktop and panel mount		
configurations, with the exceptions of computer cases, keyboards, monitors		
and peripherals		
Appropriate cabling, connectors and all hardware necessary for the installation		
and maintenance of the equipment shall be provided.		

5.24. The above named interfaces (E9-1-1 and Caller ID) shall accumulate all of the information required to generate enhanced call records (timing, transfers, ANI/ALI, etc.) and print to a single "Call Records" device.

Requirement to be Fulfilled	Yes?	No ?
The above named interfaces (E9-1-1 and Caller ID) shall accumulate all of the		
information required to generate enhanced call records (timing, transfers,		
ANI/ALI, etc.) and print to a single "Call Records" device.		

5.25. Intelligent Workstations (IWS) and Automatic Call Distribution (ACD)

5.25.1. The ANI/ALI controller must provide intelligent call distribution of 9-1-1 trunks and administrative lines in PST, at designated PSAPs. The ACD must route the call that has been waiting the longest to the first available operator.

Requirement to be Fulfilled	Yes?	No ?
The ANI/ALI controller must provide intelligent call distribution of 9-1-1		
trunks and administrative lines in PST, at designated PSAPs		
The ACD must route the call that has been waiting the longest to the first		
available operator		

5.25.2. The answering position shall allow the operator to place up to eight (8) 9-1-1 calls on hold. To assist in retrieving the proper call, operators shall be presented with a list of calls on hold, showing the ANI, the ESN, the trunk number, the time and date at which each call was placed on hold. Operators shall also have the capability of retrieving 9-1-1 calls that have been placed on hold at another operator's position.

Requirement to be Fulfilled	Yes?	No ?
The answering position shall allow the operator to place up to eight (8) 9-1-1		
calls on hold		
operators shall be presented with a list of calls on hold, showing the ANI, the		
ESN, the trunk number, the time and date at which each call was placed on		
hold.		
Operators shall also have the capability of retrieving 9-1-1 calls that have been		
placed on hold at another operator's position.		

5.25.3. The ANI/ALI controller shall store the ANI/ALI information while the call is on hold hence avoiding repetition of the ALI request.

Requirement to be Fulfilled	Yes?	No ?
The ANI/ALI controller shall store the ANI/ALI information while the call is		
on hold hence avoiding repetition of the ALI request.		

- 5.25.4. The IWS shall allow calltakers to have on-screen access to all telephone features and shall not require a physical telephone instrument. All standard telephone functions must be available via the Intelligent Workstation. At a minimum these shall include:
 - 5.25.4.1. Pickup an incoming call;
 - 5.25.4.2. Hold;
 - 5.25.4.3. Hold-indicator;
 - 5.25.4.4. Release;
 - 5.25.4.5. Cancel;
 - 5.25.4.6. Transfer/Conference;
 - 5.25.4.7. Dial/Last Number Redial;
 - 5.25.4.8. Initiate an outbound call;
 - 5.25.4.9. Retrieve a held call

Requirement to be Fulfilled	Yes?	No ?
The IWS shall allow calltakers to have on-screen access to all telephone		
features and shall not require a physical telephone instrument		
All standard telephone functions must be available via the Intelligent		
Workstation. At a minimum these shall include:		
Pickup an incoming call;		
Hold;		
Hold-indicator;		
Release;		
Cancel;		
Transfer/Conference;		
Dial/Last Number Redial;		
Initiate an outbound call;		
Retrieve a held call		

5.25.5. The call queue indicators must show the following types of information:

- 5.25.5.1. Number of calls in queue;
- 5.25.5.2. The length of time the oldest call has been in queue;
- 5.25.5.3. The trunk number or line number of the incoming call;
- 5.25.5.4. Line status, i.e. ringing, off-hook, etc.

Requirement to be Fulfilled	Yes?	No ?
The call queue indicators must show the following types of information:		
Number of calls in queue;		

The length of time the oldest call has been in queue;	
The trunk number or line number of the incoming call;	
Line status, i.e. ringing, off-hook, etc.	

5.25.6. The IWS must have the ability to show all trunks and lines associated with each individual queue. This will be a secondary window, accessible by the mouse and/or keyboard. All lines must be accessible to other calltakers after the initial answering of a call. This will allow for both silent monitoring and barge-in type features.

Requirement to be Fulfilled	Yes?	No ?
The IWS must have the ability to show all trunks and lines associated with		
each individual queue in a secondary window, accessible by the mouse and/or		
keyboard.		
All lines must be accessible to other calltakers after the initial answering of a		
call		

5.25.7. Vendor shall describe current on-screen access functions and planned future upgrades depicting additional functionality.

Requirement to be Fulfilled	Yes?	No ?
Vendor shall describe current on-screen access functions and planned future		
upgrades depicting additional functionality		

5.25.8. The IWS should be able to offer a great deal of flexibility to provide automatic ANI/ALI information, including supplemental ALI database functions. This feature shall allow the calltaker/administrator to modify the ALI information without affecting the original ANI/ALI data record. Calltakers will have the ability to share this data with other calltaker positions and transfer data to secondary PSAPs.

Requirement to be Fulfilled	Yes?	No ?
IWS to provide automatic ANI/ALI information, including supplemental ALI		
database functions and allow the calltaker/administrator to modify the ALI		
information without affecting the original ANI/ALI data record		
Calltakers will have the ability to share this data with other calltaker positions		
and transfer data to secondary PSAPs.		

5.25.9. Administrators shall have the capability to review data entered and to accept or reject the information as part of the local systems supplemental information file.

Requirement to be Fulfilled	Yes?	No ?
Administrators shall have the capability to review data entered and to accept or		

reject the information as part of the local systems supplemental information		
file.	l l	

5.25.10. The IWS shall provide the ability to program buttons to allow for "point and click" access to frequently used features and commands such as fast coding, deferred dispatch and print, on demand.

Requirement to be Fulfilled	Yes?	No ?
The IWS shall provide the ability to program buttons to allow for "point and		
click" access to frequently used features and commands such as fast coding,		
deferred dispatch and print, on demand.		

5.25.11. The IWS shall be able to provide a PSAP supervisor with a second-bysecond account of all of the activity pertaining to a specific call. Critical information such as time of call, elapsed ring time, and transfers executed should be available for review and documentation. Every sequence of events will be time stamped and marked with the calltaker's identification.

Requirement to be Fulfilled	Yes?	No ?
The IWS shall be able to provide a PSAP supervisor with a second-by-second		
account of all of the activity pertaining to a specific call and critical		
information such as time of call, elapsed ring time, and transfers executed		
should be available for review and documentation.		
Every sequence of events will be time stamped and marked with the calltaker's		
identification.		

5.25.12. The CPE shall have the ability to interface directly by hot-key with the language interpreter service provider.

Requirement to be Fulfilled	Yes?	No ?
CPE shall have the ability to interface directly by hot-key with the language		
interpreter service provider.		

5.25.13. The IWS shall offer the supervisors and PSAP managers a package of data handling tools to allow the viewing of the center's activity in real-time, and the capability of filtering and viewing data, in a variety of formats, including active calls, abandoned calls, view incidents by type or by ANI/ALI information. Multiple filters must be able to be combined to view information in detail to provide for improved analysis capabilities.

Requirement to be Fulfilled	Yes?	No ?
IWS shall offer the supervisors and PSAP managers a package of data		
handling tools to allow the viewing of the center's activity in real-time, and the		

capability of filtering and viewing data, in a variety of formats, including active calls, abandoned calls, view incidents by type or by ANI/ALI	
information	
Multiple filters must be able to be combined to view information in detail to	
provide for improved analysis capabilities.	

5.25.14. The IWS shall support a local database that provides the calltaker with immediate access to stored information related to a specific ALI record. Such information may include building access, hazard warnings, hazardous material information, etc. This function shall be performed automatically by the CPE, and will be indicated to the calltaker by a predetermined indicator.

Requirement to be Fulfilled	Yes?	No ?
IWS shall support a local database that provides the calltaker with immediate		
access to stored information related to a specific ALI record. Such information		
may include building access, hazard warnings, hazardous material information,		
etc.		
This function shall be performed automatically by the CPE, and will be		
indicated to the calltaker by a predetermined indicator.		

5.25.15. The IWS, through LAN/WAN, modem or internet connections, shall allow access to external databases. These shall be accessed through terminal emulation-type protocols. Examples include ALERTS/NCIC 2000 interface requirements. All system testing and documentation will be the responsibility of the successful Vendor.

Requirement to be Fulfilled	Yes?	No ?
IWS, through LAN/WAN, modem or internet connections, shall allow access		
to external databases accessed through terminal emulation-type protocols.		
All system testing and documentation will be the responsibility of the		
successful Vendor.		

5.25.16. The IWS must be programmable to recommend primary transfer destinations based upon the type of incident. The calltaker should have the ability to send various types of data, such as ANI/ALI or supplemental ALI. The CPE shall allow the data to be transferred simultaneously to multiple locations, in a variety of communication modes to contact faxes, other IWSs, and remote printers.

Requirement to be Fulfilled	Yes?	No ?
IWS must be programmable to recommend primary transfer destinations based		
upon the type of incident		
The calltaker should have the ability to send various types of data, such as		
ANI/ALI or supplemental ALI		
CPE shall allow the data to be transferred simultaneously to multiple locations,		

in a variety of communication modes to contact faxes, other IWSs, and remote		
printers		

5.25.17. The IWS shall transfer information, such as addresses or coordinates to mapping system software with graphical display capability. (ANI, ALI, Mapped ALI, CAD Mapping). All system testing and documentation shall be the responsibility of the successful Vendor.

Requirement to be Fulfilled	Yes?	No ?
IWS shall transfer information, such as addresses or coordinates to mapping		
system software with graphical display capability. (ANI, ALI, Mapped ALI,		
CAD Mapping)		
All system testing and documentation shall be the responsibility of the		
successful Vendor		

5.25.18. The IWS hardware shall provide for a minimum of fully digital ANI/ALI telephone switch utilizing a minimum 17" LCD color monitor ANI/ALI display, Pentium IV based CPU of 2.2 gHz 25 MB DDR Ram, 40 GB hard drive with multitasking capability, with a minimum operating system equal to, or greater than, Window NT 4.0 for the operator position, and digital telephone instruments. All equipment must comply with any and all applicable FCC regulations, Part 68, Part 15, subpart J. All equipment must meet industry standards (i.e. UL listing, FCC, IEEE). CPE must provide for agency specific protocol for interfaces to future or existing CAD systems. Modem interface capability under NCIC 2000 protocol to ALERTS database must also be possible.

Requirement to be Fulfilled	Yes?	No ?

5.25.19. 9-1-1 call management should be capable of integrating with E911 dispatch mapping software which should be fully integrated into each workstation, to the point that all call taking, ANI/ALI display and mapping functionality can take place on one workstation screen, using one keyboard and one mouse without losing any functionality.

Requirement to be Fulfilled	Yes?	No ?

5.26. **Remote ALI Printers**

5.26.1. The Remote ALI print interface is required to allow the primary PSAP to forward ANI and ALI information along with originating PSAP location and position information to a remote location.

Requirement to be Fulfilled	Yes?	No ?
The Remote ALI print interface is required to allow the primary PSAP to		
forward ANI and ALI information along with originating PSAP location and		
position information to a remote location.		

5.26.2. The remote ALI print interface shall access any secondary PSAP by dialing up to 15 digits on a standard class "C" dial-up line, either loop start or ground start.

Requirement to be Fulfilled	Yes?	No ?
The remote ALI print interface shall access any secondary PSAP by dialing up		
to 15 digits on a standard class "C" dial-up line, either loop start or ground		
start.		

5.26.3. In the event of simultaneous remote ALI print requests, the Remote Print Interface shall buffer and process up to 5 additional requests.

Requirement to be Fulfilled	Yes?	No ?
The remote ALI print interface shall access any secondary PSAP by dialing up		
to 15 digits on a standard class "C" dial-up line, either loop start or ground		
start.		

5.27. **TDD Capability**

5.27.1. All CPE shall provide an integrated TDD detector for all lines that will detect both Baudot and ASCII protocols. The CPE will allow the call taker to communicate by using the keyboard and/or pre-programmed messages.

Requirement to be Fulfilled	Yes?	No ?
All CPE shall provide an integrated TDD detector for all lines that will detect		
both Baudot and ASCII protocols.		
The CPE will allow the call taker to communicate by using the keyboard		
and/or pre-programmed messages.		

5.27.2. The system shall provide management with the capability to configure and script the predefined messages based on the incident type, such as, but not limited to, POLICE, FIRE, and EMS.

Requirement to be Fulfilled	Yes?	No ?
The system shall provide management with the capability to configure and		
script the predefined messages based on the incident type, such as, but not		
limited to, POLICE, FIRE, and EMS		

5.27.3. The system shall provide the ability to assign predefined messages to "hot keys", i.e., F1 through F12, or a CTRL key combination.

Requirement to be Fulfilled	Yes?	No ?
The system shall provide the ability to assign predefined messages to "hot		
keys", i.e., F1 through F12, or a CTRL key combination		

5.27.4. The system shall provide a single window for transmitted and received TDD characters, and a separate window for available predefined messages.

Requirement to be Fulfilled	Yes?	No ?
The system shall provide a single window for transmitted and received TDD		
characters, and a separate window for available predefined messages.		

5.27.5. The system shall provide the ability to dump the text of a TDD conversation to a local printer.

Requirement to be Fulfilled	Yes?	No ?
The system shall provide the ability to dump the text of a TDD conversation to		
a local printer		L

5.28. **PSAP Time Synchronization Package**

5.28.1. The system shall provide a PSAP Time Synchronization package for the purposes of coordinating system-wide timing among the various 9-1-1 systems and support systems within the PSAP, eliminating inconsistent time records. Ideally this Time Synchronization Package will provide the means for the Enhanced 9-1-1 system, Computer Aided Dispatch system, 24 hour logging recorder, display clock(s) and various other systems to operate on the "same" time source.

Requirement to be Fulfilled	Yes?	No ?
The system shall provide a PSAP Time Synchronization package for the		
purposes of coordinating system-wide timing among the various 9-1-1 systems		
and support systems within the PSAP		

5.28.2. The Master Clock shall receive time from the U.S. National Institute of Standards and Technology Radio Station WWVB or from GPS satellites, and provide legally accepted time stamps.

Requirement to be Fulfilled	Yes?	No ?
The Master Clock shall receive time from the U.S. National Institute of		
Standards and Technology Radio Station WWVB or from GPS satellites, and		
provide legally accepted time stamps.		

6. Project Stage Two Information

The information contained herein this section is presented for informational purposes. The vendor is requested, however, to submit data as to successful integrations with other vendors. It is expected that successful integration exists between a vendor's own products. The successful vendor for the WPCD Project Phase One project will be judged at the higher level requirements of integration with other vendor's products.

6.1 E911 Dispatch Mapping, Phase 2 Capable

- 6.1.1. Project Phase Two systems must be capable of displaying a navigatable geographic map display for wired E9-1-1 calls, wireless E9-1-1 Phase I calls and wireless E9-1-1 Phase II calls in the following general manner and based on the following data:
- 6.1.2. Wired E9-1-1 Calls The ALI address provided in the ALI data packet from the E9-1-1 Service Provider.
- 6.1.3. Phase I Wireless E9-1-1 Calls The cell site or cell sector unique identifier provided by the p/ANI or in the ALI data, which defines the tower and sector of that tower the 9-1-1 call originated through. The map must display the tower location as well as a visual indication of the approximate area covered by the radio signals for calls originated through that cell sector.
- 6.1.4. Phase II Wireless E9-1-1 Calls The system shall react to the provision of the caller's latitude and longitude by the wireless carrier as reflected in the ALI data packet provided by the 9-1-1 Service Provider. The system shall plot an icon on the map at that reported latitude and longitude, and provide the instant ability for the call taker to determine the theoretical address, community name, and ESN of the point on the map at which the caller's icon was placed.
- 6.1.5. Please report on the successful integration of your Project Phase One equipment with any of the following vendors for E911 Dispatch Mapping, Phase 2 Capable vendors, the PSAP name, address, and telephone number.

Vendor Name	Yes?	No ?	PSAP	Telephone
Avel Tech				
Emergency Services				
Integrators (ESI)				
GEAC Public Safety				
Geo Comm Inc				
HTE, Inc				
Intergraph Public Safety				

Institute for Police	
Technology – Police Trak	
InterAct Public Safety	
Systems	
Logistic Systems, Inc	
Motorola	
New World Systems	
NorthoGrumman (Altaris)	
Orbacon	
Plant Equipment Inc	
Positron Public Safety	
Systems	
PTS Solutions	
Public Safety Systems	
Printak	
Spillman Technologies	
Tiburon Inc	
TriTech Software	
Vision AIR	
Others Not Listed	

6.2 Computer Aided Dispatch, PST

Please report on the successful integration of your Project Phase One equipment with any of the following vendors for CAD, the PSAP name, address, and telephone number.

Vendor Name	Yes?	No ?	PSAP	Telephone
Avel Tech				
Emergency Services				
Integrators (ESI)				
GEAC Public Safety				
Geo Comm Inc				
HTE, Inc				
Intergraph Public Safety				
Institute for Police				
Technology – Police Trak				
InterAct Public Safety				
Systems				
Logistic Systems, Inc				
Motorola				

New World Systems	
NorthoGrumman (Altaris)	
Orbacon	
Plant Equipment Inc	
Positron Public Safety	
Systems	
PTS Solutions	
Public Safety Systems	
Printak	
Spillman Technologies	
Tiburon Inc	
TriTech Software	
Vision AIR	
Others Not Listed	

6.3 Fully Integrated Radio Console and Controllers, PST

Please report on the successful integration of your Project Phase One equipment with any of the following vendors for Fully Integrated Radio Console and Controllers, the PSAP name, address, and telephone number.

Vendor Name	Yes?	No ?	PSAP	Telephone
Avel Tech				
Emergency Services				
Integrators (ESI)				
GEAC Public Safety				
Geo Comm Inc				
HTE, Inc				
Intergraph Public Safety				
Institute for Police				
Technology – Police Trak				
InterAct Public Safety				
Systems				
Logistic Systems, Inc				
Motorola				
New World Systems				
NorthoGrumman (Altaris)				
Orbacon				
Plant Equipment Inc				
Positron Public Safety				
Systems				

PTS Solutions		
Public Safety Systems		
Printak		
Spillman Technologies		
Tiburon Inc		
TriTech Software		
Vision AIR		
Others Not Listed		

6.4 AVL Dispatch Equipment, PST

Please report on the successful integration of your Project Phase One equipment with any of the following vendors for AVL Dispatch systems, the PSAP name, address, and telephone number.

Vendor Name	Yes?	No ?	PSAP	Telephone
Avel Tech				
Emergency Services				
Integrators (ESI)				
GEAC Public Safety				
Geo Comm Inc				
HTE, Inc				
Intergraph Public Safety				
Institute for Police				
Technology – Police Trak				
InterAct Public Safety				
Systems				
Logistic Systems, Inc				
Motorola				
New World Systems				
NorthoGrumman (Altaris)				
Orbacon				
Plant Equipment Inc				
Positron Public Safety				
Systems				
PTS Solutions				
Public Safety Systems				
Printak				
Spillman Technologies				
Tiburon Inc				
TriTech Software				

Vision AIR		
Others Not Listed		

6.5 Records Management Software, PST

Please report on the successful integration of your Project Phase One equipment with any of the following vendors for Records Management software, the PSAP name, address, and telephone number.

Vendor Name	Yes ?	No ?	PSAP	Telephone
Avel Tech				
Emergency Services				
Integrators (ESI)				
GEAC Public Safety				
Geo Comm Inc				
HTE, Inc				
Intergraph Public Safety				
Institute for Police				
Technology – Police Trak				
InterAct Public Safety				
Systems				
Logistic Systems, Inc				
Motorola				
New World Systems				
NorthoGrumman (Altaris)				
Orbacon				
Plant Equipment Inc				
Positron Public Safety				
Systems				
PTS Solutions				
Public Safety Systems				
Printak				
Spillman Technologies				
Tiburon Inc				
TriTech Software				
Vision AIR				
Others Not Listed				

6.6 Capability to integrate with Incident Command system software, PST

Please report on the successful integration of your Project Phase One equipment with any of the following vendors for Incident Command system software, the PSAP name, address, and telephone number.

Vendor Name	Yes?	No ?	PSAP	Telephone
Avel Tech				
Emergency Services				
Integrators (ESI)				
GEAC Public Safety				
Geo Comm Inc				
HTE, Inc				
Intergraph Public Safety				
Institute for Police				
Technology – Police Trak				
InterAct Public Safety				
Systems				
Logistic Systems, Inc				
Motorola				
New World Systems				
NorthoGrumman (Altaris)				
Orbacon				
Plant Equipment Inc				
Positron Public Safety				
Systems				
PTS Solutions				
Public Safety Systems				
Printak				
Spillman Technologies				
Tiburon Inc				
TriTech Software				
Vision AIR				
Others Not Listed				

7. Maintenance

7.1. A secure remote maintenance and diagnostic capability shall be provided by the CPE. The E9-1-1 controller shall be capable of receiving and originating calls to the maintenance center.

Requirement to be Fulfilled Y		No ?
A secure remote maintenance and diagnostic capability shall be provided by		

the CPE.	
The E9-1-1 controller shall be capable of receiving and originating calls to the	
maintenance center.	

7.2. The statistics accumulated by the internal maintenance program shall be remotely accessed at will to analyze the overall system performance. Failure/maintenance reports will be provided to WPCD 9-1-1 staff as requested.

Requirement to be Fulfilled	Yes?	No ?
The statistics accumulated by the internal maintenance program shall be		
remotely accessed at will to analyze the overall system performance		
Failure/maintenance reports will be provided to WPCD 9-1-1 staff as		
requested.		

7.3. The system shall automatically disable any faulty unit(s) and ensure all systems functions and features are still in operation.

Requirement to be Fulfilled	Yes?	No ?
The system shall automatically disable any faulty unit(s) and ensure all		
systems functions and features are still in operation.		

7.4. Due to the critical nature of emergency communications, the vendor must be prepared and able to provide on-site service 24 hours a day, 7 days a week, 365 days a year. The vendor shall provide in detail their response to calls for emergency service.

Requirement to be Fulfilled	Yes?	No ?
the vendor must be prepared and able to provide on-site service 24 hours a day,		
7 days a week, 365 days a year		L

7.5. The successful vendor must maintain a full maintenance facility located within one day's travel time of Washington Parish, Louisiana. Vendors must maintain an adequate supply of spare parts at each PSAP to meet the requirements of this document.

Requirement to be Fulfilled	Yes?	No ?
vendor must maintain a full maintenance facility located within one day's		
travel time of Washington Parish, Louisiana		
Vendors must maintain an adequate supply of spare parts at each PSAP to		
meet the requirements of this document.		

7.6. The maintenance provider shall provide documents certifying their system maintenance and follow-up service personnel to be manufacturer trained and certified on the system to be installed. The bidder shall include the names, training records, experience in servicing the proposed equipment, years of experience in trouble-shooting telecommunications networks, systems and devices, and primary function of the proposed personnel who will be providing maintenance and follow on services.

Requirement to be Fulfilled	Yes?	No ?
The maintenance provider shall provide documents certifying their system		
maintenance and follow-up service personnel to be manufacturer trained and		
certified on the system to be installed		

- 7.7. The starting time for reported failure shall be notification to vendor service office, documented by the 9-1-1 PSAP site. Starting time does not preclude authorized service personnel from providing a more rapid response when readily available. If there is no response after two (2) calendar days of a 9-1-1 PSAP site documented request for warranty or maintenance service on fixed site equipment and systems from an authorized service center, the 9-1-1 PSAP site or WPCD may contract with an alternate source. Charges for parts, shipping, handling and labor shall be borne by the vendor.
- 7.8. The Vendor shall offer a variety of maintenance service plans including:
 - 7.8.1. Normal Maintenance is considered as those problems that do not affect the overall performance of the system, but still require attention. The Vendor shall provide response times to the PSAP under Normal Maintenance. Vendors must define their maximum response time in parameters. The response requirement for qualifying bid responses is four (4) hours, during industry normal business hours.

Requirement to be Fulfilled	Yes?	No ?
The Vendor shall provide response times to the PSAP under Normal		
Maintenance		
Vendors must define their maximum response time in parameters		

- 7.8.2. Critical Maintenance is defined as any problem that jeopardizes or degrades the overall performance of the system. The Vendor shall provide response times to the PSAP under Critical Maintenance Vendors must define their maximum response time parameters. The response requirement for qualifying bid responses is two (2) hours, on a twenty-four (24) hour basis, to include weekends and holidays. The areas covered under Critical Maintenance include, but are not limited to:
 - 7.8.2.1. Network;
 - 7.8.2.2. Connectivity;
 - 7.8.2.3. ANI & ALI Controllers;
 - 7.8.2.4. Electronic sets & telephone controller equipment;
 - 7.8.2.5. Continuous printers;
 - 7.8.2.6. Display terminals

Requirement to be Fulfilled	Yes?	No ?
The Vendor shall provide response times to the PSAP under Critical		
Maintenance		
Vendors must define their maximum response time parameters		

7.8.3. The vendor shall be responsible for scheduling and coordinating work in such a manner as to provide timely response to notification for maintenance/repair. The vendor shall also be responsible for providing each 9-1-1 PSAP site with methods of contacting representatives of the authorized repair facility. The vendor, WPCD and the 9-1-1 PSAP sites understand and agree that a breach of a service contract concerning response to, and completion of, system service in a timely manner will impact 9-1-1 PSAP site operations. All parties further agree that such impact cannot be accurately measured, or that ascertainment will be difficult. Therefore, the parties agree that for each and every hour the service and/or equipment, or any portion thereof, in inoperable or malfunctioning, that vendor shall pay to WPCD the following monetary amounts specified in Section 7.8.4.

7.8.4. Total Hours of Reported Failure Damages per Hour

- 7.8.4.1. Over 4 hours on Normal Maintenance One percent (1%) of entire system monthly maintenance cost per four hours
- 7.8.4.2. Over 2 hours on Critical Maintenance Two percent (2%) of entire system monthly maintenance cost per two hours
- 7.8.4.3. The amounts will be cumulative, but will not exceed the total system monthly maintenance cost. Neither the Vendor nor the 9-1-1 PSAP site shall be liable when delays arise out of a cause beyond their control, and without the fault or negligence of either party. Such causes may include, but are not restricted to, acts of God or governmental action. In any event, the party who has been affected by an excusable delay shall immediately give notice of such occurrence to the other party.
- 7.8.5. All service shall be performed with the system fully operational. The system shall not be rendered inoperable for the purpose of routine maintenance, system software upgrades or hardware additions.
- 7.8.6. WPCD expects to contract long-term with Vendor for maintenance services. Detail any and all known costs anticipated, including software licensing costs and version upgrades.

- 7.9. The vendor shall be responsible for all contacts and coordination with the proper telephone company, including 9-1-1 service provider, concerning maintenance and installation of all telephone company maintained circuits and equipment.
 - 7.9.1. The vendor shall be responsible for the notification of the responsible telephone company for repairs that must be initiated by the telephone company for trunk, circuit, or other similar failures. The vendor shall be responsible for the resolution of all repairs and trouble issues with the responsible telephone company. The vendor shall report to the PSAP when trouble calls have been directed to the Telephone Company and what actions are being taken by the vendor and the Telephone Company to resolve the problems.
 - 7.9.2. If the vendor directs, in error, a trouble call to the Telephone Company, and Telephone Company charges apply, the vendor shall be responsible for these charges.
 - 7.9.3. The vendor shall describe in detail, how it will interact with the 9-1-1 service provider in order to identify and correct problems with telephone service or the 9-1-1 network.

8. Third Party Equipment Distributors

- 8.1. Equipment manufacturers and third party distributors are encouraged to submit proposals as part of this RFP process. Equipment manufacturers who are represented by a third party distributor are also encouraged to submit direct bids
- 8.2. If the 9-1-1 CPE is purchased through a distributor, such as the 9-1-1 service provider, WPCD will always have access to the original equipment manufacturer and will have standing as a customer of that manufacturer.
- 8.3. If the equipment manufacturer establishes a customer user's group, WPCD will be eligible to serve on the user's group and represent agencies within the Washington Parish 9-1-1 system.
- 8.4. If a third party distributor is used, WPCD will have direct access to the equipment manufacturer's project manager during the installation period.

9. Warranty

- 9.1. Vendor shall provide detailed warranty information with response. On each item offered, the following information shall be indicated:
 - 9.1.1. Exact period of warranty;

- 9.1.2. Any special extended warranty offered;
- 9.1.3. Any special hours emergency service is offered;
- 9.1.4. General statement of warranty policy.
- 9.2. Manufacturer Original Warranties shall be provided on all equipment. Any exceptions must be noted and explained.
- 9.3. Warranties submitted with the proposal response shall be in lieu of all other warranties, expressed or implied. WPCD shall not assume any warranty or liability on the Vendor's behalf unless made and agreed to in writing by both parties.
- 9.4. Vendor shall warrant the proposed CPE and all components shall be made from new manufactured parts and materials.
- 9.5. All system equipment and parts shall be guaranteed for a *minimum period of one (1)* year against defects in design, materials, and workmanship. The warranty period shall begin upon final acceptance of the system, or when placed into active service by the 9-1-1 PSAP site. The warranty shall cover parts, labor, travel, and all other expenses. The Vendor shall warrant and further guarantee that all equipment furnished shall be of good workmanship, new materials and functionally designed. The equipment shall be operable for the proposed use by the 9-1-1 PSAP site.
- 9.6. Warranty of all system equipment shall be the sole responsibility of the vendor responding to this RFP. The warranty for fixed site equipment and systems shall be all-inclusive of twenty-four (24) hours each and every day during the initial warranty period, and as required after the warranty period and during the maintenance period. The vendor shall provide technicians who know the products well, and are manufacturer trained specifically for the equipment and systems. Technicians will hold factory certification for installed equipment and must respond to fixed sites within the required time if failure of equipment has not otherwise been repaired.
- 9.7. The Vendor shall provide on-site service by a technician certified for the failed system equipment within two (2) hours or less of notification of a failure that has not otherwise been repaired.
- 9.8. In the event any component part of equipment or materials furnished under these specifications or its subsequent contract(s) becomes defective by reason of material or workmanship during said period, and 9-1-1 PSAP site or WPCD immediately notifies vendor of such defect, vendor shall, at no expense to WPCD or the 9-1-1 PSAP site, repair or replace equipment or component with new equipment or component.
- 9.9. Computer components shall be replaced at thirty-six (36) or forty-eight (48) months. Define costs to replace equipment, including expected personnel costs. Also provide a preliminary implementation schedule.

- 9.10. Software components shall be replaced as new software versions are released for mainstream distribution. Define costs to replace and/or upgrade software, including expected installation and training costs. Also provide a preliminary implementation schedule.
- 9.11. The initial warranty will take effect the day the system is accepted by WPCD. This warranty will include specifics on the type of support, what assistance will be offered, and the time frame of the warranty. Final payment shall be made only after successful implementation at each specified site including all facets of the project (software installation, training, etc.) Additionally, the Vendor should provide a quote for a maintenance agreement that takes effect after the initial warranty has expired. During the period of initial warranty, the Vendor shall be obligated to respond to and correct any reported problems with the entire system.
- 9.12. The Vendor shall describe in detail, software maintenance and support programs available after expiration of the warranty. The Vendor shall provide an itemized summary of all proposed maintenance for each PSAP installation, which specifies each item, individual model numbers and the associated maintenance time period and costs for each component or item. WPCD is requesting an annual renewal option for a minimum five (5) year maintenance period. Other options will be considered. This shall include how software problems will be resolved, terms of the support and maintenance, and hours of coverage.
- 9.13. The Vendor shall describe its proposed software solution update or upgrade policy. Specifically, the Vendor shall describe what updates or upgrades are provided with the maintenance plan and how many updates are provided annually. The Vendor shall also describe its approach to migration support from one release to another, and the historical cost information associated with the migration.
- 9.14. The selected System Vendor must provide 24 hour a day, 365 days per year support for the entire system throughout the implementation phase and beyond, as long as this system is in place. The Vendor must provide detail of policies that deal with problem escalation for phone support and/or on-site support, such as: in what period of time a Vendor representative must arrive on-site to provide assistance after notification of a problem, and what safety measures/problem resolution techniques are in place should the system problem(s) not be corrected in a specified time period.

10. System Documentation / Manuals

10.1. The vendor shall furnish each PSAP and WPCD two (2) complete bound system equipment manuals upon completion of the system installation. This manual should include the following:

- 10.1.1. A complete instructions manual for all equipment in the system.
- 10.1.2. Instructions for the determination of trouble reporting, including all trouble report telephone numbers
- 10.1.3. A complete schematics and parts lists for all equipment in the system
- 10.1.4. A complete and detailed system schematic showing the actual system "as installed"
- 10.1.5. All system equipment interconnect wiring shall be clearly marked and documented so that any individual interconnecting wire may be readily identified.
- 10.1.6. A complete description of the nature and scope of training functions for PSAP(s) personnel and managers or supervisors must be provided.

11. Training

- 11.1. Bidder shall detail the training requirements associated with the implementation of the system. All training course content will be subject to review and approval by WPCD. Video taping by WPCD staff will be allowed.
- 11.2. Satisfactory training will take place prior to cutover date. User operator training will be provided by the Vendor for proficiency of use of equipment not more than two weeks prior to cutover date or as customer personnel dictates. Any deficiencies found in the training of the calltaker will require the deficient calltaker to participate in additional training until satisfactory performance is demonstrated.
- 11.3. Vendor provided training shall include:
 - 11.3.1. General calltaker training prior to conversion
 - 11.3.2. Supervisor training
 - 11.3.3. Software training on all aspects of the programmable equipment and services provided by the successful response to this RFP at the request of WPCD.
- 11.4. Training must be on premise at PSAP, or other WPCD-designated location
- 11.5. The Vendor will provide training to selected PSAP personnel and WPCD 9-1-1 Program Staff. Vendors response will establish the length, type, and location of training to be provided.
- 11.6. The vendor will supply a fully functional portable demonstration CPE unit for use in the WPCD training program.

12. Removal of Existing Equipment - Vendor shall be responsible for coordinating its installation schedule with the existing CPE provider to insure timely and coordinated removal of existing CPE.

13. Proposed Implementation Schedule

- 13.1. Responding vendor shall provide a proposed implementation schedule for the installation of the new equipment. Implementation proposal shall include the order of PSAPs and must be completed and accepted not later than March 31, 2004. Liquidated damages in the amount of \$1,000 per day will accrue if vendor fails to comply.
- 13.2. Vendor's implementation plan shall explain how existing equipment will be replaced without interrupting current 9-1-1 services.

14. Delivery & Installation

- 14.1. The equipment shall be delivered to its proper location and installed by the vendor without addition cost or expense to WPCD or local agency, and at the convenience and direction of the WPCD staff. The equipment shall not be considered accepted until the equipment has been installed and is operating in accordance with all specifications outlined in this document and any related contract.
- 14.2. The equipment installation shall be accomplished with minimal interruption to the normal business operation of the local 9-1-1 agency. Implementation procedures will be mutually determined by WPCD and vendor.
- 14.3. The Vendor shall assume full responsibility for supervision of the work irrespective of the amount of work sublet, and shall give the work the attention necessary to facilitate and assure completion in accordance with the terms of the contract.
- 14.4. All work shall comply with the applicable national, state and local codes and regulations.
- 14.5. The Vendor is responsible, at all times, to observe and comply with all applicable laws, and shall protect and indemnify WPCD and its representatives against all claims and liabilities arising from, or based on, Vendor or Vendor-employee violations.

15. New Equipment Inventory

15.1. Upon completion of each site installation, Contractor shall provide to WPCD a complete inventory of all installed equipment. Inventory should include physical description of each piece of equipment and all pertinent serial numbers.

15.2. Inventory will be provided in an electronic spreadsheet format, equal or similar to Microsoft Excel.

16. Deliverables

- 16.1. This section identifies the deliverable goods, testing and acceptance requirements for the E9-1-1 Project. Physical acceptance of each installation of hardware and software at every PSAP is required.
 - 16.1.1. **Hardware -** The hardware required for this project will be predicated upon the Vendor's solution. Individual testing and acceptance of all required hardware is required.
 - 16.1.2. **Software -** The software will be installed and setup by the Vendor. Individual testing and acceptance of all required project applications is required.
 - 16.1.3. **Training -**Vendor will be required to provide on-site training to PSAP personnel and WPCD Program staff prior to implementation.
 - 16.1.4. **Maintenance and Warranty -** Delivery of Vendor's maintenance and warranty service information, software license records, and any associated serial number information is required.

17. Proposal Requirements

17.1. Proposal Responses

- 17.1.1. Proposals must address each section listed in this document. It will not be acceptable to rely solely on descriptive or marketing material. Each point by point response from the bidder must indicate Understood, Comply, Non-Comply, or Comply with Exception with an appropriate supporting response.
- 17.1.2. Responses for each section should be described in detail including the sequence and timeline, who will be involved, how the information will be gathered, and what the result will be.
- 17.1.3. Time lines for each section as proposed by the Vendor must meet the Schedule Outline identified in this document.
- 17.1.4. The Vendor must identify a timeline in which WPCD will review and refine the work plan and implementation methodology, as appropriate
- 17.1.5. The Vendor must identify significant phases within the timeline in which progress reports will be given to the WPCD Manager.

- 17.1.6. Vendors shall complete, sign, and submit with the proposal, prior to the deadline for proposals, the proposal certification statement, which is an attachment to this RFP.
- 17.1.7. The vendor shall assign a principal staff member to complete this project, and WPCD shall have the right of final approval before this staff member can be reassigned prior to completion of this project.
- 17.1.8. A letter from the manufacturer that it will support the proposed equipment for a minimum of seven (7) years from purchase date will be required with bid submission.
- 17.1.9. The selected Vendor shall agree that any news releases pertaining to the RFP or the project to which it relates will not be made without prior written approval from, and coordination with, WPCD staff.

17.2. Experience of Vendor

- 17.2.1. Vendors interested in submitting a proposal shall provide a list of qualifications of the Vendor and/or the staff of the Vendor's organization who will be involved in the project and a description of previous experience in developing, installing and implementing a multi-PSAP project.
- 17.2.2. Vendors shall provide three references from similar projects (include name, address, telephone number, a description of the project to which the reference relates, and date the project was completed).
- 17.2.3. Vendors must include a written statement giving WPCD right to investigate the references and past performance of any Vendor, sub-contractor or their employees, with respect to its successful performance of similar services, compliance with the RFP and contractual obligations, and its lawful payment of suppliers, sub-contractors, and workers.
- 17.3. Cost Proposal This section is intended to provide itemized costs for the E9-1-1 Project. Vendors interested in submitting a proposal shall provide an outline that shows how the Vendor plans to address the development, installation, and implementation of and budget for this plan. Include all projected costs associated with this project. Estimated bid prices are not acceptable. Vendors are responsible for all costs incurred in the development and submission of their proposals. Provide detailed costs by line items listed below:
 - 17.3.1. Any software licensing fees

- 17.3.2. Hardware costs
- 17.3.3. Site preparation
- 17.3.4. WPCD Specific requirements
- 17.3.5. Hourly change order rates
- 17.3.6. Annual maintenance / support cost
- 17.3.7. LAN/WAN Costs
- 17.3.8. Estimated Telco monthly costs for services, equipment, trunks, etc.
- 17.3.9. Other costs, such as travel; and training
- 17.3.10. Total contract price
- 17.3.11. Rates for additional professional service If it should become necessary for WPCD to request the vendor to render any additional services, to either supplement the services requested in this RFP or to perform additional work as a result of this RFP, then such additional work shall be performed only if set forth in an addendum to the contract between WPCD and the firm. Any such additional work agreed to between WPCD and the firm shall be performed at the same rates set forth in the schedule of fees and expenses included in the sealed bid.
- 17.3.12. Rates for additional equipment If it should become necessary for any PSAP to secure additional answering positions due to call volume increases, such procurement shall be performed only if set forth in an addendum to the contract between WPCD and the firm. Any such additional equipment shall be provided at the same rates set forth in the schedule of fees and expenses included in the sealed bid.

18. TERMS AND CONDITIONS

18.1. Pre-Proposal Conference - A <u>non-mandatory</u> conference for firms interested in submitting proposals will be held on May 29, 2001 at 1:00 P.M., at the Washington Parish Courthouse, Council Chambers. Any questions and/or misunderstandings that may arise from this request should be submitted, in writing and forwarded, to the Chairman, WPCD. Answers to questions submitted that materially change the conditions and specifications of this request for proposal will be promulgated to all addressees as an addendum. Any discussions or documents will be considered non-binding unless incorporated and promulgated in an addendum.

- 18.2. Site Visits On site inspections will be at the Vendor's discretion. However, failure to conduct a site survey shall not excuse errors in bidding. It is strongly suggested that all vendors make a site visit to each PSAP prior to preparation and submission of responses. All such site visits will be coordinated by the WPCD staff in cooperation with the PSAP Manager.
- 18.3. Coordination with 9-1-1 Service Provider The successful Vendor will be responsible for making all necessary contacts and arrangements with the 9-1-1 Service Provider, 9-1-1 Database Provider, and voice recording equipment providers. After the site is installed and is in operation, the successful vendor will be responsible for resolving any conflicts that may arise with any service provider with regard to the relationship between Vendors equipment and the telephone service provider or ancillary equipment provider.
- 18.4. Pilot Project Option Within 60 days from the date the bid is awarded, at WPCD's discretion, a Pilot Project will begin at the PSAPs designated by WPCD. The Pilot Project will include the installation of all applicable software and hardware necessary to implement the proposed PSO Phase II compatible E9-1-1 system. The Pilot Project will include all applicable training for PSAP personnel. Successful completion of this Pilot Project will be immediately followed by the parish wide implementation of the chosen solution, based upon the implementation schedule approved by WPCD.
 - 18.4.1. Should WPCD deem the Pilot Project unsuccessful, it shall result in the immediate voidance of any further contractual obligations between WPCD and the Vendor to continue with the proposed implementation in the remaining PSAPS. This shall also result in WPCD returning to received bids for re-evaluation, and the selection of the next highest ranked Vendor to complete a Pilot Project with their solution. This process shall be followed until such time a Vendor completes a successful Pilot Project, or there are no alternate Vendors remaining. WPCD will incur all associated costs of the successful pilot project. WPCD and the unsuccessful Vendor will equally share costs associated with an unsuccessful pilot project.

18.5. Use of Sub-Contractor

18.5.1. WPCD will allow for the use of a sub-contractor to perform such duties and obligations, pursuant to the resulting contract, that may be delegated to it by the selected Vendor. However, WPCD will have prior approval for all sub-contractors used to fulfill this contract with regard to experience, skills, impartiality, etc. The selected Vendor agrees that any work completed by the sub-contractor, employees, or agents of the sub-contractor in order to meet the obligations of the selected Vendor does not negate the selected Vendor's responsibilities as set forth within the resulting contract.

- 18.5.2. The selected Vendor will remain solely responsible for performance of its obligations under the resulting contract. WPCD will look solely to the selected Vendor for performance of the resulting contract and be without liability to any subcontractor, agents or employees of the sub-contractor that the selected Vendor may hire. Payment under the terms of the resulting contract will be made directly to the selected Vendor. The sub-contractor, agent or employee of sub-contractor shall have no right to payment from WPCD, or any agency participating Washington Parish 9-1-1 system.
- 18.6. Oral Presentations Those Vendors who have been scored by WPCD's evaluation committee as the top two proposals received, will be required to give an oral presentation to the evaluation committee. This presentation shall include a specific outline of the Vendor's proposed implementation process. The costs associated with this presentation will be at the Vendor's expense. If the Vendor should choose to invite the evaluation committee for a site inspection, the associated costs for those site visits will be at the Vendor's expense.
- 18.7. Acceptance of Terms WPCD reserves the right to accept or reject any and all proposals; to add or delete proposal items and/or quantities; to amend the RFP; to waive any minor irregularities, informalities, or failure to conform to the RFP; to extend the deadline for submitting proposals; to postpone award on contract for up to 30 days without impact to the delivery deadline; and to reject, for good cause and without liability therefore, any and all proposals and upon finding that doing so is in the public interest, to cancel the procurement at any time prior to contract execution.
- 18.8. The contents of the proposal (including persons specified to implement the project) of the successful Vendor will become contractual obligations if acquisition action ensues. Failure of the successful Vendor to accept these obligations in a contract, purchase document, delivery order or similar acquisition instrument may result in cancellation of the award, forfeiture of the bid bond and such Vendor may be removed from future solicitations.
- 18.9. Delivery must be completed on or before the date indicated in the bid. If this date is not met, through no fault of WPCD, WPCD may elect to cancel the award and make the award to the next most advantageous bidder.
- 18.10. Withdrawal of Proposals Prior to the deadline for proposals, any proposal may be modified or withdrawn by notice to the WPCD 9-1-1 Manager at the place designated for receipt of proposals. Such notice will be in writing over the signature of the Vendor, and shall be delivered on or before the deadline.
- 18.11.WPCD shall not permit any proposal to be modified once the sealed proposal has been publicly opened at the proposal opening. Modifications proposed after the proposal opening will not be considered. No responsibility shall attach a WPCD employee for the

premature opening of a proposal not properly addressed and identified in accordance with the proposal documents.

- 18.12. When discrepancies occur between words and figures, the words shall govern.
- 18.13.Bid Bond Required: Each proposal must be accompanied by a bid security in an amount not less than Five Percent (5%) of the total proposal amount. The bid security must be made payable without recourse to the Washington Parish Communications District, 1005 Cleveland Street, Franklinton, Louisiana, 70438, and must be in the form of lawful money of the United States, a cashier's check, certified check, bank money order, or bank draft, drawn and issued by a national banking association located in the State of Louisiana. In the alternative, the bid security may be in the form of a bid bond acceptable to the Treasurer, Washington Parish Communications District, executed by a surety company on the US Treasury list or a company domiciled in the State of Louisiana, with at least a "A-" Best rating.
- 18.14.. Any bid security submitted shall remain in full force until such time as the Contractor submits a Performance Bond. Failure to submit a Performance Bond within the time specified or failure to accept award of the contract shall be deemed sufficient cause for forfeiture of the bid security. Unsuccessful bidders bonds will be returned upon execution of a contract with the successful bidder.
- 18.15.Performance, Materials and Maintenance Bond Required: The successful bidder shall be required to submit to WPCD's Treasurer an acceptable Performance and Materials Payment Bond in the amount of the contract plus 25% within fourteen (14) days after notification of the award of the contract. The bond may be in the form of a bond acceptable to the Treasurer, Washington Parish Communications District, executed by a surety company on the US Treasury list or a company domiciled in the State of Louisiana, with at least a "A-" Best rating.
- 18.16.Award of Contract The award will be made to that Vendor whose bid will be the most advantageous to the Washington Parish 9-1-1 system as determined by the WPCD evaluation committee, price and other factors considered.
- 18.17.Disclosure of Proposal After contract award, a summary of total price information for all submissions will be available to those Vendors participating in this RFP. Except for a summary of total prices, costs and price information provided in the proposal will be held in confidence and will not be revealed or discussed with competitors except as provided by Louisiana Statutes. If a proposal contains any information that the Vendor does not want disclosed to the public or used by WPCD for any purpose other than evaluation of the offer, each sheet of such information must be marked with the following legend: *"This information shall not be disclosed outside WPCD or be duplicated, used, or disclosed in whole or in part for any purpose other than to evaluate the proposal; provided, that if a contract is awarded to this Vendor, or as a result of, or*

in connection with the submission of such information, WPCD shall have the right to duplicate, use, or disclose this information to the extent provided in the contract and in accordance with Louisiana Statutes. This restriction does not limit WPCD's right to use information contained herein if obtained from another source."

- 18.18.Bid Cancellation WPCD reserves the right to cancel this Request for Proposal any time, without penalty.
- 18.19.Ownership of Contract Products / Services Bids upon established opening time, become the property of WPCD. All products / services produced in response to the contract resulting from this request for bid will be the sole property of WPCD, unless otherwise noted in the request for proposal. The contents of the successful Vendor's bid will become contractual obligations.
- 18.20.Incurring Costs WPCD, and agencies participating in the Washington Parish 9-1-1 system are not liable for any cost incurred by Vendors prior to the issuance of a legally executed contract or procurement document. No property interest, of any nature shall occur until a contract is awarded and signed by all concerned parties.
- 18.21.Non-discrimination The Vendor shall comply with all state and federal laws, rules and regulations involving non-discrimination on the basis of race, color, religion, national origin, age, disability or gender.
- 18.22.News Releases News releases pertaining to this request for proposal shall NOT be made prior to the execution of a contract without prior written approval from WPCD 9-1-1 staff.
- 18.23. Availability of Funds Financial obligations of the WPCD for continued maintenance, upgrades and warranties, after the implementation of the Project Phase One system, are contingent upon funds for that purpose being received, appropriated, budgeted and otherwise made available. In the event funds are not appropriated, any resulting contract will become null and void, without penalty to WPCD, or any participating agency.
- 18.24. Indemnification To the extent authorized by law, the contractor shall indemnify, save and hold harmless WPCD, participating agencies, its employees and agents, against any and all claims, damages, liability and court awards including costs, expenses, and attorney fees incurred as a result of any act or omission by the contractor or its employees, agents, subcontractors, or assignees pursuant to the terms of the contract resulting from this request for proposal.
- 18.25.Inquiries Questions regarding the information contained in this Request for Proposals must be submitted to James M. Coleman, Chairman, WPCD, not later than June 5, 2003 at 12:00 p.m. All questions must be submitted in writing (including email or fax), and received by the specified date and time. Mr. Coleman may be contacted at WPCD, 1005

Cleveland Street, Franklinton, Louisiana, 70438. Email: tactmed@mail.bellsouth.com. Fax: (985) 839-5669. A copy of the questions and responses will be sent via e-mail to all firms that were sent a copy of this RFP. Firms wishing a hard copy to follow the e-mail response must specifically request such a response.

18.26.Deadline for Proposal - To be considered, one (1) original and ten (10) copies of your sealed, written proposal must be delivered not later than July 1, 2001 at 12:00 p.m., to the following: Washington Parish Communications District 9-1-1, Attn: James M Coleman, Chairman, 1005 Cleveland Street, Franklinton, Louisiana, 70438. Bids shall be submitted in a sealed container, clearly marked in the lower left corner:

SEALED BID E9-1-1 PROJECT July 1, 2003

No facsimile (fax) transmitted proposals will be accepted. Proposals received after the time specified will not be given further consideration. An official authorized to bind the Vendor to its provisions must sign proposals. The proposal must remain valid for at least 120 days after the deadline date for proposals.

19. EVALUATION PROCESS

- 19.1. WPCD reserves the right to seek clarification of proposals. Vendors shall designate a contact person and telephone number for questions that may arise during the proposal evaluation period.
- 19.2. The evaluation committee will be comprised of the WPCD Chairman, WPCD Manager, and a number of additional persons as selected by WPCD. The Evaluation Committee will review each proposal to determine if it is complete and that it is accurate in its calculation and consistent with the technical approach and work plan. Any proposal, which does not meet the necessary criteria, or for which a fixed dollar amount cannot be precisely determined, will be considered non-responsive and may be rejected.
- 19.3. The two highest scoring Vendors, according to the evaluation criteria included in this document, will be required, at their own expense, to make a formal presentation of their proposal, which must include an outline and overview of their implementation process and schedule. The committee will make a recommendation to the WPCD Board of Commissioners, who will tentatively select a Vendor, and direct the WPCD Chairman, WPCD Treasurer, and WPCD Legal Counsel to enter into contract negotiations with the Vendor.
- 19.4. The tentative selection of a Vendor will be announced to the selected Vendor by telephone and in writing, and to the non-selected Vendors in writing.

- 19.5. During contract negotiations, WPCD may require additional information it deems necessary to clarify the approach and understanding of the requested services. Any changes agreed upon during the contract negotiations will become part of the final contract. If WPCD is unable to reach agreement with the first choice, discussion shall be terminated and negotiations will begin with another choice.
- 19.6. Appeals concerning contract award must be delivered to WPCD in writing within 14 days of the selection announcement. Appeals must specify grounds upon which the appeal is based. The WPCD Chairman will review the appeal, and contact all parties involved within forty-five calendar days of receipt of the appeal.
- 19.7. WPCD reserves the right to reject any and all proposals received as a result of this RFP, and to cancel this solicitation if doing so would be in the public interest. WPCD reserves the right to accept a proposal or proposals in whole or in part. A Vendor will be held to the terms submitted in its proposal, but may be required to reduce costs depending upon services that WPCD may determine to be unnecessary or for which WPCD decides to assume responsibility.
- 19.8. WPCD reserves the right to reject any proposal of any Vendor who previously failed to perform to the satisfaction of WPCD or any participating agency, or complete on time agreements of similar nature. WPCD reserves the right to reject the proposal of a Vendor who is not in a position to perform such an agreement satisfactorily as deemed by WPCD.
- 19.9 Evaluation Criteria

The evaluation committee will review all documentation and other information received an evaluate the following criteria :

- 19.9.1 General Criteria 15 %
 - 19.9.1.1 The overall approach to the project as identified in the Vendor's work plan.
 - 19.9.1.2 Overall Vendor qualifications including specific qualifications of personnel to be assigned to this project and the quality of the firms support personnel available for technical consultation.
 - 19.9.1.3 Record of successful installation of Phase II compatible E9-1-1 systems.
 - 19.9.1.4 Completeness of responsiveness to project requirements.
 - 19.9.1.5 Completeness of responsiveness to documentation requirements.

- 19.9.1.6 The adequacy of the work plan including the number of personnel assigned to complete work plan tasks, time frames for completion and the logical sequence of tasks to be performed.
- 19.9.1.7 The information gathered by the Evaluation Committee from references and other information available to the Committee.
- 19.9.2 General System Requirements, CPE System Requirements, Specific E9-1-1 CPE Requirements – 25 %
- 19.9.3 Project Phase Two Integration, Previous Performance, Flexibility, ease of modification or change, ability to configure the system without custom programming, ability to integrate with <u>other</u> vendors for : 20 %
 - a. Computer Aided Dispatch (CAD)
 - b. E911 Dispatch Mapping, GIS Software, Phase II capable
 - c. Fully Integrated Radio Console with Graphical User Interface (GUI)
 - d. AVL Dispatch Equipment
 - e. Record Management Software (RMS) utilizing existing data bases
 - f. Capability to integrate with State of Louisiana NCIC system
 - g. Capability to integrate with Incident Command system software
- 19.9.4 Maintenance, Third Party Equipment Distributors, Warranty, System Documentation / Manuals, Training, Removal of Existing Equipment – 05 %
- 19.9.5 System turnkey and monthly maintenance and operating costs 30 %
- 19.9.6 Strategy for moving all equipment to the consolidated PSAP on Dollar Road. -05%

If two proposals receive the same score during the evaluation process, the proposal with the least cost will be selected.

BUDGET AND PAYMENTS

- 19.9 The cost estimates for this project shall be in two (2) phases. Costs estimates for the Pilot Project shall be detailed separately from the Vendor's cost analysis for the parish wide implementation.
- 19.10 Cost estimates for major work tasks related to this project should include all the relevant cost information of the project as proposed. Present a project budget that includes personnel expenses, materials and services, and any subcontractor costs that comprise the total cost proposal.

19.11 Payment for any contract entered into as a result of this RFP will be made as negotiated with the selected Vendor, upon receipt the Vendor's billing statement, and according to a delivery schedule described in the contract. The delivery schedule will be based upon the value of work completed at a given time, less 20%, which will be held until satisfactory completion of the contract and acceptance of the project by the WPCD. The Vendor's billing statement must include a summary of progress made through the date of billing. Acceptance for final payment will be based upon the selected Vendor's performance in meeting the deliverables.

20 <u>SCHEDULE OUTLINE</u>

Event

Date

Issuance of RFP Pre-proposal Conference Submission of Questions Proposal due not later than 12 p.m. CST Presentations By Highest Ranked Vendors Negotiate Contract Award Contract Pilot Project begins Parish System fully implemented May 15, 2003 May 29, 2003 June 5, 2003 July 1, 2003 July 17 – 30, 3003 August 18 - August 22, 2003 September 1, 2003 November 1, 2003 March 31, 2004

WASHINGTON PARISH COMMUNICATIONS DISTRICT REQUEST FOR PROPOSALS FOR E9-1-1 EQUIPMENT AND SOFTWARE

****THIS PAGE MUST BE COMPLETED, SIGNED AND RETURNED***** PRIOR TO THE DEADLINE FAILURE TO DO SO WILL RESULT IN PROPOSAL REJECTION

PROPOSAL CERTIFICATION STATEMENT

Our/my proposal, of which this statement is a part, identifies fees and compensation for the services identified in the Request for Proposals for a Phase II Compatible E9-1-1 System for the Washington Parish 9-1-1 system area as administered through the Washington Parish Communications District (WPCD). Our/my proposal also provides a schedule for the project, which either meets or exceeds WPCD's requirements for completion.

The undersigned hereby: a) acknowledges he/she has read and understands all requirements and specifications of this request for proposals; b) agrees to all requirements, specifications, terms, and conditions contained in this request for proposals; and c) offers and agrees to perform the services with the staffing identified for the fees and compensation stated within the proposed schedule time.

The undersigned hereby agrees:

- 1. To comply with the Fair Labor Standards Act, as amended; and
- 2. To comply with Title VII of the Civil Rights Act of 1964, as amended, which makes it unlawful for an employer to fail or refuse to hire or to discharge any individual or to discriminate against any individual with respect to compensation, terms, conditions, or privileges of employment because of the individual's race, color, religion, sex or national origin, among other provisions; and
- 3. To comply with Public Law 101-336, the Americans with Disabilities Act of 1990 which makes it unlawful to discriminate against persons with disabilities in employment, state and local governmental services, public accommodations, transportation and communications; and
- 4. To comply with Section 503, Public Law 93-112, 29 U.S.C. 793, which requires affirmative action to employ and advance in employment qualified handicapped individuals, among other provisions; and
- 5. To comply with 29 U.S.C. Section 623, 29 U.S.C. Section 30, and 29 U.S.C. Section 631, as amended, which makes it unlawful for an employer to fail or refuse to hire or discharge any individual or to discriminate against an individual with respect to compensation, terms, conditions, or privileges of employment because the individual is at least 40 but less than 70 years of age, among other provisions; and

6. To comply with 42 U.S.C. 2011 and 2012, which require affirmative action to employ and advance in employment qualified special disabled veterans and veterans of the Vietnam era as defined, among other provisions.

The undersigned hereby warrants:

- 1. That it is willing and able to comply with Louisiana laws with respect to foreign (non-state of Louisiana) corporations; and
- 2. That it is willing and able to obtain an errors and omissions insurance policy providing a prudent amount of coverage for the willful or negligent acts, or omissions of any officers, employees or agents thereof; and
- 3. That all information provided by it in connection with this proposal is true and accurate.

	By:
Company Name	Typed or Printed Name
Address	Title
City State Zip	Telephone
eny state zip	receptione
Date	Authorized Signature

WASHINGTON PARISH COMMUNICATIONS DISTRICT E9-1-1 RFP PACKAGE

Provide details on an additional sheets, if necessary.

PURCHASE PRICING:

I. **<u>PSAP equipment Price</u>** "Not to Exceed";

(Equipment and Labor; total installed purchase price)

** Show components included and individual item prices on additional sheet.

II. <u>Maintenance</u>:

On-Site Service/Maintenance Contract

Year 1	Warranty	
Year 2	\$	per month
Year 3	\$	per month
Year 4	\$	per month
Year 5	\$	per month

Software Maintenance Contract

Year 1	Warranty	
Year 2	\$	per month
Year 3	\$	per month
Year 4	\$	per month
Year 5	\$	per month

III. Other Costs

Training	\$
Travel	\$

IV. **Operating Costs**

LAN/WAN costs to support Project Stage One.	\$ per month
Expected Telco charges, ie. Intrado, CAMA Trunks, etc.	\$ per month

*NOTE: All installation charges are assuming one time turnkey installation under single contract.

Include information relative to provision of additional answering positions in PSAPs that experience call volume growth over the next several years. Cost information must be provided for purchase, installation, and all maintenance.